

ISIN : LU0500231500 (IC - Share EUR), NAV: 122.43 EUR

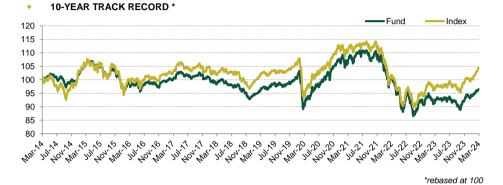
# UBAM - EUROPEAN CONVERTIBLE BOND

## Monthly Institutional Factsheet | 28.03.2024

Marketing Communication for Professional Investors in Switzerland or Professional Investors as defined by the relevant laws, Fund classification under the Sustainable Financial Disclosure Regulation (SFDR): Article 8

# **PERFORMANCE & KEY METRICS**

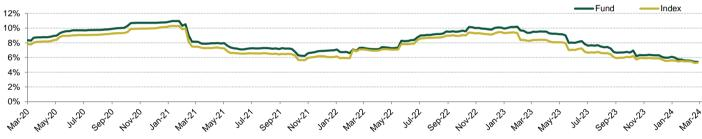
PERFORMANCE		
	Fund <sup>1</sup>	Index <sup>2</sup>
March 2024	1.69%	2.56%
YTD	2.16%	3.76%
1Y	4.03%	7.11%
3Y	-9.51%	-5.60%
5Y	0.54%	2.87%
10Y	-3.50%	4.47%
Since inception*	70.97%	59.40%
2023	4.16%	7.08%
2022	-16.67%	-15.78%
2021	2.08%	0.43%



\*Inception date : 23.09.2008

The fund is actively managed. Past performance is not a guide to current or future results. See the disclaimer at the end of this document.

## 1 YEAR-ROLLING VOLATILITY



## **KEY METRICS**

	Fund	Index		Fund	Index
Annualised Volatility**	7.9%	7.3%	Convexity +20%	8.2%	7.2%
Equity Sensitivity	36.3%	31.2%	Convexity -20%	-5.7%	-5.2%
Duration	3.01	3.34	Spread (in bps)	121	197
Interest Rate Sensitivity	1.71	1.84	Active share	501.0	-
Current Yield	0.9%	1.2%	A.U.M. (EUR Mn)	43.78	-
Distance to Bond Floor****	10.7%	10.4%			

\*\*Statistic computed over the last 5 years

Source: UBP Asset Management (France)\*\*\* and Refinitiv as at 28.03.2024

\*\*\*UBP Asset Management (France), is a subsidiary of Union Bancaire Privée, UBP SA.

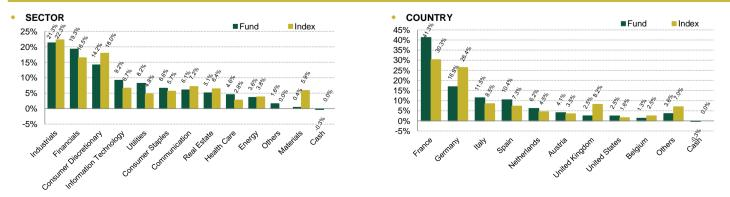
\*\*\*\* normalised distance to bond floor, including mandatories and options

<sup>1</sup> Based on UBAM - European Convertible Bond IC-Share net of fees, EUR, ISIN: LU0500231500.

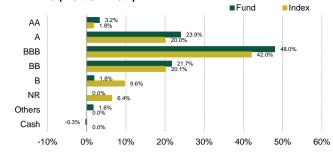
The performance presented includes the past performance of the former master fund, UBAM Convertibles Europe 10-40 since its inception on 23/09/2008 until the launch of the sub-fund UBAM - Europe 10-40 Convertible Bond, part of the Luxembourg-domiciled UBAM SICAV, has gone through a series of changes leading to its restructuring from a feeder sub-fund of UBAM Convertibles Europe 10-40 (launched on 06/04/2010) into a sub-fund that invests directly and follows a similar management policy to that of its master sub-fund, UBAM Convertibles Europe 10-40, UBAM - Europe 10-40 Convertible Bond changed of name to UBAM. - European Convertible Bond and absorbed

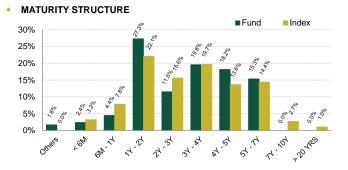
<sup>2</sup> The index is the Refinitiv Convertible Europe Hedged (EUR), provided for information purposes only. The investment objective does not aim to replicate the index.

# PORTFOLIO BREAKDOWNS



## • RATING (INCL. SHADOW)





#### Source: UBP Asset Management (France) and Refinitiv as at 28.03.2024

The index is the Refinitiv Convertible Europe Hedged (EUR), provided for information purposes only. The investment objective does not aim to replicate the index.

## **TOP 10 HOLDINGS**

Total

		Equity			
Name	Weight	Sensitivity	Country	Sector	Rating
CELLNEX TELECOM SA CLNXSM 0.5 05-Jul-2028	4.5%	40.5%	Spain	Communication Services	BBB
EDENRED EDENFP 14-Jun-2028	4.2%	37.6%	France	Financials	Α
STMICROELECTRONICS NV STM 04-Aug-2027	3.8%	51.2%	France	Information Technology	BBB
IBERDROLA FINANZAS SAU IBESM 0.8 07-Dec-2027	3.2%	43.4%	Spain	Utilities	А
VEOLIA ENVIRONNEMENT SA VIEFP 01-Jan-2025	3.1%	62.6%	France	Utilities	BBB
CITIGROUP GLOBAL MARKETS HOLDINGS INC C 1 09-Apr-20:	3.0%	35.8%	France	Financials	А
SCHNEIDER ELECTRIC SE SUFP 1.97 27-Nov-2030	2.9%	47.6%	France	Industrials	Α
PIRELLI & C SPA PCIM 22-Dec-2025	2.9%	47.0%	Italy	Consumer Discretionary	BBB
ACCOR SA ACFP 0.7 07-Dec-2027	2.8%	52.2%	France	Consumer Discretionary	BBB
WENDEL SE MWDP 2.625 27-Mar-2026	2.8%	32.0%	France	Financials	BBB

Source: UBP Asset Management (France) and Refinitiv as at 28.03.2024

# PERFORMANCE CONTRIBUTION

Period	Return (gros of fees)	Fixed Income	Underlying Equity	Forex	Others
MTD	1.77%	0.64%	1.17%	-0.01%	-0.03%
YTD	2.40%	0.60%	0.88%	-0.03%	0.95%

33.2%

Source: UBP Asset Management (France) and Refinitiv as at 28.03.2024

Past performance is not a guide to current or future results. See the disclaimer at the end of this document.

## **PERFORMANCE ATTRIBUTION\***

Period	Excess Return	Fixed Income	Underlying Equity	Forex	Others
MTD	-0.80%	0.67%	-0.77%	-0.01%	-0.68%
YTD	-1.37%	0.84%	-1.79%	-0.03%	-0.39%

\* Relative gross peformance versus the Refinitiv Convertible Europe Hedged (EUR)

Source: UBP Asset Management (France) and Refinitiv as at 28.03.2024

Past performance is not a guide to current or future results. See the disclaimer at the end of this document.

# TOP CONTRIBUTORS / DETRACTORS

	MAIN DETRACTORS
Impact	
0.40%	SOITEC SA
0.24%	BE SEMICONDUCTOR INDUSTRIES NV
0.22%	LVMH
0.14%	STMICROELECTRONICS NV
0.14%	UBISOFT ENTERTAINMENT SA CAT A
	0.40% 0.24% 0.22% 0.14%

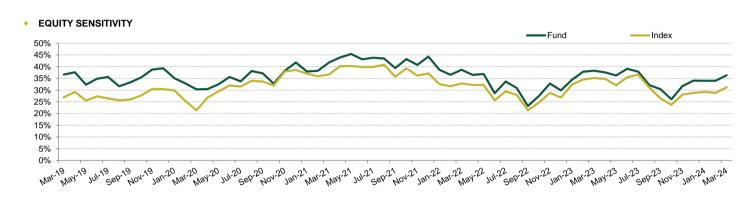
Source: UBP Asset Management (France) and Refinitiv as at 28.03.2024

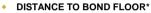
Past performance is not a guide to current or future results. See the disclaimer at the end of this document.

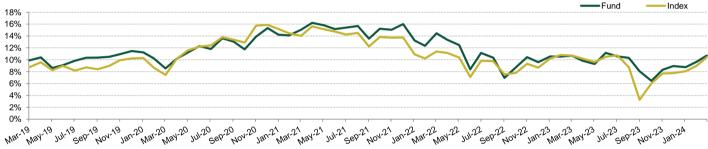
Impact -0.19% -0.13% -0.12% -0.07% -0.03%

# HISTORICAL ANALYSIS

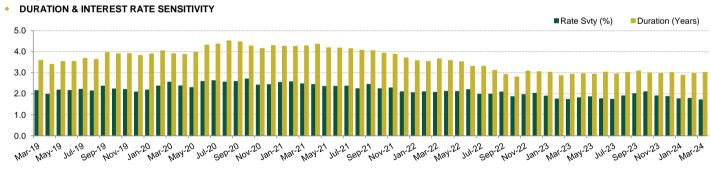
	Mar-24	Feb-24	Jan-24	Dec-23	Nov-23	Oct-23	Sep-23
Top 10 holdings weight	33.2%	31.3%	31.0%	32.1%	31.6%	34.3%	33.4%
Number of convertible bond-like holdings	48	48	50	49	49	47	47
Average rating (incl. shadow)	BBB						
Investment Grade & Cash	74.9%	74.9%	76.0%	76.6%	75.4%	72.2%	70.7%
Convexity +20%	8.2%	7.9%	8.0%	8.0%	7.4%	6.1%	7.1%
Convexity -20%	-5.7%	-5.3%	-5.1%	-5.0%	-4.7%	-3.8%	-4.5%
Implied Volatility	29.1%	28.8%	23.1%	22.3%	22.7%	25.6%	25.7%





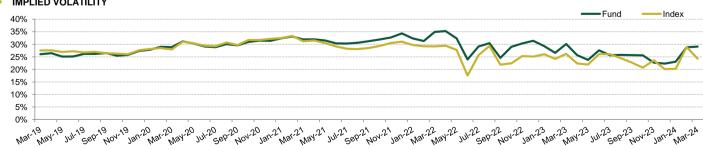


\*Important notice: adjustment made in the distance to bond floor metric calculation, to take into account mandatories and listed option holdings. The historic chart has been reviewed , accordingly.

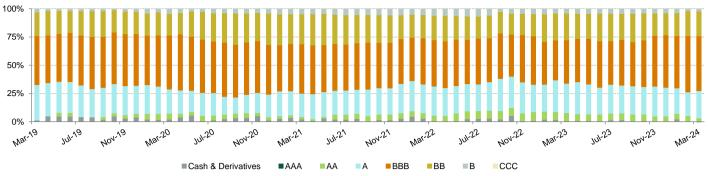


Source: UBP Asset Management (France) and Refinitiv as at 28.03.2024

IMPLIED VOLATILITY ٠



# PORTFOLIO CREDIT QUALITY (INCL. SHADOW)



Source: UBP Asset Management (France) and Refinitiv as at 28.03.2024

The index is the Refinitiv Convertible Europe Hedged (EUR), provided for information purposes only. The investment objective does not aim to replicate the index.

#### **ESG SECTION**

#### ESG Quality Score and Rating

	Fund	Index
ESG Quality Score	7.5	7.1
Environmental	7.0	6.5
Social	5.1	4.9
Governance	6.5	6.4
ESG Rating	AA	Α

Sources: UBP and MSCI ESG Research LLC – Reproduced by permission; data as at 28.03.2024 ESG Quality Score /10  $\,$ 

#### Weighted Average Carbon Intensity (Tons CO2 / Sales in million of USD)

	Fund	Index
Weight Average Carbon Intensity	115.4	109.4

Source: @2024 MSCI ESG Research LLC – Reproduced by permission; data as at 28.03.2024

Although UBP SA's information providers, including without limitation, MSCI ESG Research LLC and its affiliates (the "ESG Parties"), obtain information from sources they consider reliable, none of the ESG Parties warrants or guarantees the originality, accuracy and/or completeness of any data herein. None of the ESG Parties makes any express or implied warranties of any kind, and the ESG Parties hereby expressly disclaim all warranties of merchantability and fitness for a particular purpose, with respect to any data herein. None of the ESG Parties have any table to any data herein. None of the ESG Parties in connection with any data herein. Further, without limiting any of the foregoing, in no event shall any of the ESG Parties have any liability for any direct, indirect, special, punitive, consequential or any other damages (including lost profits) even if notified of the possibility of such damages.

# APPENDIX

#### ESG Rating

The ESG Rating is derived from ESG Quality Score. The score is mapped to a seven-letter scale: best (AAA) to worst (CCC). The ESG Quality Score is mapped to a Letter Rating as follows: [8.6,10] -> AA; [7.1, 8.6] -> AA; [5.7, 7.1] -> A; [4.3, 5.7] -> BBB; [2.9, 4.3] -> BB; [1.4, 2.9] -> B, [0; 1.4] -> CCC.

## ESG Quality Score

The ESG Quality Score represents either the ESG Ratings Final Industry-Adjusted Score or Government Adjusted ESG Score of the issuer. ESG Ratings indicate how well an issuer manages its most material ESG risks relative to sector peers. Government Ratings indicates overall environmental, social, and governance (ESG) performance of a region. While the three underlying scores (Environmental, Social, Governance) are absolute scores, the ESG Quality Score is relative to industry/regional peers and thus cannot be easily deducted from the three underlying scores.

#### Environmental Score

The ESG Environmental Score represents either the Intangible Value Assessment (IVA) Environmental Pillar Score or Government Rating Environmental Pillar Score of the issuer. The score indicates how well an issuer manages its environmental issues. Score ranges from 0-10. The Environmental Pillar Score represents the weighted average of all Key Issues that fall under the Environment Pillar.

## Social Score

The ESG Social Score represents either the Intangible Value Assessment (IVA) Social Pillar Score or Government Rating Social Pillar Score of the issuer. The score indicates how well an issuer manages its social issues. Score ranges from 0-10. The Social Pillar Score represents the weighted average of all Key Issues that fall under the Social Pillar.

#### Governance Score

The ESG Governance Score represents either the Intangible Value Assessment (IVA) Governance Pillar Score or Government Rating Governance Pillar Score of the issuer. The score indicates how well an issuer manages its governance issues. Score ranges from 0-10. The Governance Pillar Score represents the weighted average of all Key Issues that fall under the Governance Pillar.

# GENERAL INFORMATION

Name	UBAM - European Convertible Bond	Applicable Management fee <sup>1</sup>	AC EUR: 0.90% IC EUR: 0.60% UC EUR: 0.60%
Legal form	Sub-fund of UBAM, Luxembourg Domiciled SICAV, UCITS	Registered Countries <sup>2</sup>	AT, CH, DE, DK, ES, FI, FR, IT, LU, NL, NO, SE, UK, SG
Base Currency	EUR	ISIN	AC EUR LU0500231252 IC EUR: LU0500231500 UC EUR: LU0862306239
Currency Hedged Share Classes	CHF, GBP, USD, SEK	Bloomberg Ticker	AC EUR UBEUACE LX IC EUR: UBEUICE LX
Cut-off time	13:00 (LU time)	Investment Manager	Union Bancaire Gestion Institutionnelle (France) SAS
Inception date	23/09/2008	Depositary Bank	BNP Paribas S.A. Luxembourg Branch
Minimum Investment	None	Administrator	CACEIS Bank, Luxembourg Branch
Liquidity	Daily		

<sup>1</sup> Main share classes mentioned. Other share classes are available. U: RDR compliant share class. C: Capitalisation share class.

<sup>2</sup> Depending on the country, certain share classes may or may not be registered for public distribution. The registered share classes are recorded in a Key Investor Information Document (KIID). Investors are invited to inform themselves about the registered share classes or to request copies of the relevant KIIDs from the fund's headquarters, the general distributor (Union Bancaire Privée, UBP SA, Geneva), or from the local representative for their country.

## DISCLAIMER

This counter that is a marketing document and is intended for informational and/or marketing purposes only. It is intended to be used only by the person(s) to whom it was delivered. It may not be reproduced (in whole or in part) or delivered, given, sent or in any other way made accessible, to any other years made accessible, the years of any eaccessible, the accessible any other years made accessible, the accessible and the othered is the years of the years of the years of the years of the ye

Intresting to a suparise in the CFD that because on the production in the production in the production production production in the production productin

#### This content is being made available in the following countries

Switzerland: UBP is authorised and regulated in Switzerland by the Swiss Financial Market Supervisory Authority (FINMA). The head office is Union Bancaire Privée, UBP SA, 96-98 rue du Rhône, P.O. Box 1320, 1211 Geneva 1, Switzerland. ubp@ubp.com | www.ubp.com

United Kingdom: UBP is authorised in the United Kingdom by the Prudential Regulation Authority (PRA) and is subject to regulation by the Financial Conduct Authority (FCA) and limited regulation by the PRA

France: Sales and distribution are carried out by Union Bancaire Gestion Institutionnelle (France) SAS, a management company licensed by the French Autorité des Marchés Financiers, - licence n° AMF GP98041; 116, av. des Champs Elysées I 75008 Paris, France T +33 1 75 77 80 80 Fax +33 1 44 50 16 19 www.ubpamfrance.com

Luxembourg: through UBP Asset Management (Europe) S.A., a Management Company authorised under Chapter 15 of the Law of 17 December 2010 relating to undertakings for collective investment (the "2010 Law") and an Alternative Investment Fund Manager authorised under the Law of 12 July 2013 (the "AIFM Law"), which manages undertakings for collective investment subject to Part I of the 2010 law and other types of funds which qualify as alternative investment funds. 287-289, route d'Arton P.O. Box 79 1150 Luxembourg T+552 228 0071 F+352 228 007 221.

Hong Kong: UBP Asset Management Asia Limited (CE No.: AOB278) is licensed with the Securities and Futures Commission to carry on Type 1 – Dealing in Securities, Type 4 – Advising on Securities and Type 9 – Asset Management regulated activities. The document is intended only for Institutional or Corporate Professional Investor and not for public distribution. The contents of this document have not been reviewed by the Securities and Futures Commission in Hong Kong. Investment involves risks. Past performance is not indicative of future performance. Investors should refer to the fund prospectus for further details, including the product features and risk factors. The document is intended only for Institutional Professional Investment on to for public distribution. The contents of this document and any attachments/links contained in this document are for general information only and are not advice. The information does not take into account your specific investment objectives, financial situation and investment needs and is not designed as a substitute for professional advice. You should seek independent professional advice regarding the suitability of an investment product, taking into account your specific investment objectives, financial situation and investment needs before making an investment. The contents of this document and any attachments/links contained and any attachments/links contained in this document have been prepared in good failh. UBP Asset Management Asia Limited (UBP AM Asia) and all of its affiliates accept no liability for any errors or omissions. Please note that the information may also have become outdated since its publication. UBP AM Asia and markes no representation that such information is accurate, reliable or complete. In particular, any information sourced from third parties is not necessarily endorsed by UBP AM Asia, and UBP AM Asia has not checked the accuracy or completeness of such third-party information.

Singapore: This document is intended only for accredited investors and institutional investors as defined under the Securities and Futures Act (Cap. 289 of Singapore) ("SFA"). Persons other than accredited investors or institutional investors (as defined investors institutional investors and institutional investors as defined under the Securities and Futures Act (Cap. 289 of Singapore) ("SFA"). Persons other than accredited investors or institutional investors as defined under the Securities and Futures Act (Cap. 289 of Singapore) ("SFA"). Persons other than accredited investors or institutional investors are accredited investors or institutional investors as a prospectus with the MSA. Scordingly, this document and any other document namerial in connaction with the offer as a prospectus with the MSA. Scordingly, this document and any other document namerial in connaction with the offer of sale, or invitation for subscription or purchase, of this product may not be circulated or distributed, nor may the product be offered or sold, or be made the subject of an invitation for subscription or purchase, whether directly or indirectly, to persons in Singapore ("SFA"), (i) to relevant persons pursuant to Section 274 or 304 of the Securities and Futures Act (Cap. 289) of Singapore ("SFA"), (ii) to relevant persons pursuant to Section 275(1) or 305(1), or any person pursuant to Section 275(1) or 305(2) of the SFA, and in accordance with the conditions specified in Section 275 or 305 of the SFA, or (iii) otherwise pursuant to, and in accordance with the conditions of, any other applicable provision of the SFA. This advertisement has not been reviewed by the Monetary Authority of Singapore

Any subscriptions not based on the funds' latest prospectuses, KIDs or KIIDs (as appropriate), annual or semi-annual reports or other relevant legal documents (the "Funds' Legal Documents") shall not be acceptable. The KID is also available in the local language of each country where the share class is registered and available on UBP Website: https://www.ubp.com/en/funds.html. The Funds' Legal Documents may be obtained free of charge from Union Bancaire Privée, UBP SA, 96-98 rue du Roher, P.O. Sox 1320, 1211 Geneva 1, Switzerland (UBP), from UBP Asset Management (Europe) SA, 287-289 rule du Carlon, Sarto Luxembourg, and from Union Bancaire Gestion Institutionnelle (France) SAS, 116 avenue des Champs-Elysées, 75008 Paris, France. The English version of the prospectus of the Fund as well as a summary of investor rights associated with an investment in the Fund are available on www.ubp.com. The fund's management company may decide to terminate or cause to terminate the arrangements made for the marketing of its collective investment undertakings in accordance with Article 93a of Directive 2009/65/EC.